

 $60 \times 43 \ \frac{1}{4} \times 20 \ \frac{1}{4} \text{ inches}$





* Note: Availability of individual models varies by Regional Servicing Plant. Please consult your price list and/or A/B model list for availability in your area.

COLOR OPTIONS

Stock	Upgraded
White	Biscuit

AVAILABLE SYSTEMS

WHIRLPOOL 🔄

- Pneumatic on/off control
- 8 hydrotherapy jets
 - High-flow directional jets
 - Low-profile spinning micro-jets
- Whirlpool pump
- Safety suction system

AIR BATH

- Pneumatic on/off control
- Perimeter air system
- Single speed heated-air blower with purge and dry cycle

FEATURES ~

- Ergonomic bathing well
- Integral skirt
- Removable access panels (whirlpool / air bath models)
- Sculpted armrests
- Pre-leveled wood base
- Slip resistant floor
- Premium cast acrylic surface
- Limited 10-year warranty





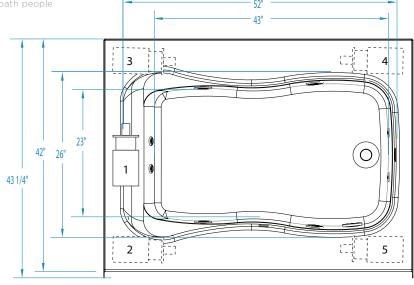


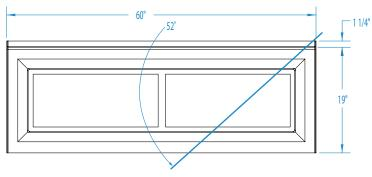
Builders' Choice Series

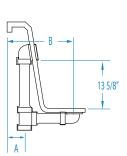
MARRATTA

 $60 \times 43 \frac{1}{4} \times 20 \frac{1}{4}$ inches









FEATURES Dimensional Tolerance ± 3/8". Dimensions needed for site preparation should be measured from the unit. Aquatic assumes no responsibility for preparatory work.

Type and Model #	Material	Jets	Pump	Heater	Controls	Drain	Pkg. Wt. Ibs
Soaker #7260420	Cast Acrylic	0	-	=	-	LH or RH	127
Whirlpool #7260421	Cast Acrylic	8	63 GPM	1.5kW inline (optional)	Pneumatic	LH or RH	177
Air Bath #7260420A	Cast Acrylic	0	-	Inline	Pneumatic	LH or RH	157

DIMENSIONS inches

Width	Depth	Height	Skirt
Overall / Net	Overall / Net	Overall / Net	Height
60	43 ¼ / 42	20 1/4 / 19	

PLUMBING DIMENSIONS inches

А	В	Drain to Overflow	Drain Diameter / Clearance
2	9 3/8	13 5/8	2 / 1 3/8

NOTES:

1) Where applicable, utilize cut-out templates packed with unit for deck cutouts.

2) 16 x 16 minimum access required at pump/blower location(s).

SUMP DATA inches

Capacity to Overflow	Min. Operat- ing Capacity	WIDTH @	WIDTH @ centerline		centerline
gal	gal	Тор	Bottom	Тор	Bottom
72	52	52	43	26	23

ELECTRICAL DATA

Component	Specification	Requirement		
Pump	5 AMP; 120 V	15 AMP; 120V, separate circuit; Class A GFCI		
Optional Heater (whirlpool model)	1.5KW; 12 AMP; 120 V	15 AMP; 120V, separate circuit; Class A GFCI		
Heated Blower	5 AMP; 120 V	15 AMP; 120V, separate circuit; Class A GFCI		

Each air bath is equipped with an air heating system to raise the temperature of the air entering the bath. This air temperature will be lower than the bathing temperature of the water, but will help reduce rapid decrease in water temperature. In addition, the air coming from the air jets will feel cool against the skin. This system does not heat the water.